

FAI Microlight & Paramotor Commission (CIMA)

Report submitted by FAI Secretary General Markus Haggeney

20.11.2020 (MHA)



TOPICS

- Audit Financial Year 2019
- Budget Process 2021
- Timeline 2020 eGC
- FAI finance project (new finance systems)
- FAI Secretariat

FAI Report 2020

FAI REPORT



AUDIT FINANCIAL YEAR 2019



FINANCIAL AUDIT 2019

FAI Report 2020

TIMELINE

14.08.2020 BDO (auditors): final report 13/14.08.2020 EB meeting for review of findings 09.09.2020 Audit shared with FAI stakeholders 09.10.2020 FAI replied to auditor's comments

13.11.2020: FAI shared audit report/comments

- FAI explanatory note
- BDO-signed documents
- FAI Management letter (replies)

02.12.2020: Report at FAI General Conference



CIMA ,SPECIAL RESERVES' (AS AUDITED)

CHF-currency	Opening (01.01.)	Changes	Closing (31.12.)
2019	60'566	(5'152)	55'414
2018	67'964	(7'398)	60'566
2017	66'657	1'307	67'964
2016	54'629	12'028	66'657
2015	55'875	(1'246)	54'629
2014	44'216	11'659	55'875

SPECIAL RESERVES

AIR SPORT COMMISSIONS

FAI Finances

FAI finances are audited each year and the reporting currency is in CHF. Changes in a year are converted at the exchange rate when the transactions are recorded.



BUDGET PROCESS 2021



BUDGET 2021

"FIELD OF PLAY" - 3 MAIN CHALLENGES

- Subscriptions (Membership Fees)
 - Members paying late or defaulting to pay
- Pandemic will continue to reduce FAI activities
 - Probability of postponements/cancellations
 - Cat1 more affected than Cat2
- Workflows
 - Opportunities can be identified by reviewing today's ways of working



FIGURES & NARRATIVE

- Membership Fees (so called ,Subscriptions')
 - 2020 invoiced = 1'046.050
 - Unpaid as of 20.11.2020 = 134'000
 - <u>Members not in good standing</u> lose rights at FAI General Conference. Risk of suspension 01.01.2021

Requested class changes for GC

- Effect minus 80'000 CHF for 2021
- Will GC approve?
- Further shortfalls in 2021?
- 13 Nov 2020: Budget proposal 2021 submitted
 - ,narrative' and ,figures' published
 - Shared with FAI stakeholders (eGC cloud)

BUDGET 2021



RELEVANCE OF MEETINGS & TRAVEL

- No in-person meetings (all held in electronic format)
 - Commissions
 - Executiveboard
 - NAC Presidents
 - General Conference
- 2021 will be a "minimalistic year"
 - Even if the pandemic should allow travel
 - Still run 2021 minimalistic with no FAI-paid travel
 - Message:
 - **Recover FAI finances**
 - Assist stakeholders to recover

BUDGET 2021



BUDGET 2021

2021 PROGRAM: IDENTIFY BEST PRACTICE

- Sanction Fees/Bonds/Performance (see xls)
- Organizer Agreement (electronic)
- Medals/Diploma
- FAI calendar/ranking lists/payments/accounts
- Records process
- Expense claims handling
- Financial reports
- Currencies CHF and EUR



BUDGET 2021 FAI TOTAL (PROPOSAL 13.11.2020)

30 INCOME FROM MEMBERS 995,755 1.046.613 961.10 32 COMMERCIAL REVENUES 353.206 58.283 49.00 33 COMPETITIONS REVENUES 1.233.141 424.654 386.50 36 OTHER REVENUES 1.233.141 424.654 386.50 36 OTHER REVENUES 1.333.141 424.654 386.50 36 OTHER REVENUES 1.333.141 424.654 386.50 37 COMMERCIVENUES 1.3176.680 -1.1739.534 4.1550.466 4 DIRECT EXPENSES -184.712 -147.645 -254.557 40 EXPENSES FOR PRODUCTION 0 0 0 -143.047 42 EXPENSES FOR SERVICES -168.469 -143.047 -254.55 44 EXPENSES FOR SERVICES -115.31 0 -122.00 57 SOCIAL INSURANCE COSTS -104.448 -800.000 -568.00 58 OTHER PERSONNEL COSTS -115.831 0 -122.00 58 OTHER DERSONNEL COSTS	egal Account	Description (FAI to		(FAI total) (EB 29.01.2020)	(FAI totai)	
32 COMMERCIAL REVENUES 353.206 58.283 49.00 33 COMPETITIONS REVENUES 1.233.141 424.654 368.50 36 OTHER REVENUES 19.9656 103.840 62.00 EXPENSES -3.176.680 -1.739.534 7.159.46 4 DIRECT EXPENSES -184.712 -147.645 -254.55 40 EXPENSES FOR PRODUCTION 0 0 0 42 EXPENSES FOR PRODUCTION 0 0 0 0 43 EXPENSES FOR SERVICES -18.443 -4.593 -5.26 -14.404 -249.29 44 INFORTOR CHANGE LOSS OF MATERIAL 0 0 0 -249.29 54 WAGE COSTS -1.014.848 -800.000 -568.00 -122.00 55 OCIAL INSURANCE COSTS -1.159.208 0 -122.00 -122.00 55 EXTERNAL SERVICES -1.83.776 -25.875 -26.877 5 OTHER OPERATING EXPENSES / DEPRECIATION AND AMORTISATION / FINANCIAL P -1.238.588 -766.015 55 EXTERNAL SERVICES -1.83.776 -25.875 -26.877 6 OTHER OPERATING E		INCOME	2.815.954	1.649.389	1.440.605	
33 COMPETITIONS REVENUES 1.233.141 424.654 366.50 36 OTHER REVENUES 199.556 103.840 62.00 CXPENSES -1.1739.534 -1.1739.534 -1.550.46 4 DIRECT EXPENSES -1.84.712 -1.47.645 -254.555 40 EXPENSES FOR PRODUCTION 0 0 0 0 42 EXPENSES FOR SERVICES -1.62.43 -4.598 -5.266 45 EXPENSES FOR SERVICES -1.62.43 -4.598 -5.266 46 EXPENSES FOR SERVICES -1.62.43 -4.598 -7.26.87 48 INVENTORY CHANGE LOSS OF MATERIAL 0 0 0 0 0 5 PERSONNEL COSTS -1.1472.763 -825.875 -716.87 -756.87 54 WAGE COSTS -1.15.931 0 -1.22.00 -1.22.01 59 EXTERNAL SERVICES -1.15.931 0 -1.22.01 -25.875 -766.015 -578.71 60 HOUSING COSTS -1.15.931 0 0 -1.22.02 -26.877 -26.877 -26.877 -26.877 -26.871 -26.871	30	INCOME FROM MEMBERS	995.765	1.046.613	961.103	
36 OTHER REVENUES 199.655 103.840 62.00 EXPENSES -3.176.680 -1.739.534 -1.550.46 4 DIRECT EXPENSES -1.84.712 -147.645 -254.55 40 EXPENSES FOR PRODUCTION 0 0 0 42 EXPENSES FOR PRODUCTION 0 0 0 0 42 EXPENSES FOR SERVICES -168.469 -143.047 -249.29 48 INVENTORY CHANGE LOSS OF MATERIAL 0 0 0 0 5 PERSONNEL COSTS -11472.763 -825.875 -7716.87 54 WAGE COSTS -115.931 0 -122.00 58 OTHER OPERATING EXPENSES / DEPRECIATION AND AMORTISATION / FINANCIAL P -1.238.88 -766.015 59 EXTERNAL SERVICES -9.881 -38.814 -53.62 61 HOUSING COSTS -9.881 -38.814 -53.62 62 VEHICLE AND TRANSPORTATION EXPENSES -9.66.015 -57.87.12 63 INSURANCE -4.021 -7.500	32	COMMERCIAL REVENUES	353.206	58.283	49.000	
EXPENSES -3.176.680 4.1739.534 -1.150.460 4 DIRECT EXPENSES -184.712 -147.645 -254.555 40 EXPENSES FOR PRODUCTION 0 0 0 42 EXPENSES FOR PRODUCTION 0 0 0 0 42 EXPENSES FOR PRODUCTION -162.43 4.598 -5.26 44 EXPENSES FOR PRODUCTION 0 0 0 0 45 EXPENSES FOR PRODUCTION 0 0 0 0 0 44 EXPENSES FOR PRODUCTION -162.43 4.598 -5.26 .163.449 -526.875 -269.29 48 INVENTORY CHANGE LOSS OF MATERIAL 0 0 0 0 0 0 0 0 0 0 0 0 0 0 122.00 0 122.00 0 122.00 0 0 0 122.00 0 0 0 0 0 0 0 0 0 0 0 0 0 </td <td>33</td> <td>COMPETITIONS REVENUES</td> <td>1.233.141</td> <td>424.654</td> <td>368.502</td>	33	COMPETITIONS REVENUES	1.233.141	424.654	368.502	
4 DIRECT EXPENSES -184.712 -147.645 -254.55 40 EXPENSES FOR PRODUCTION 0 0 0 42 EXPENSES MERCHANDISING & OTHER -16.243 -4.598 -5.266 46 EXPENSES FOR SERVICES -168.469 -143.047 -249.29 48 INVENTORY CHANCE LOSS OF MATERIAL 0 0 0 5 PERSONNEL COSTS -1.172.763 -825.875 -716.87 54 WAGE COSTS -1.014.848 -800.000 -568.00 57 SOCIAL INSURANCE COSTS -115.931 0 -122.00 58 OTHER PERSONNEL COSTS -115.931 0 -122.00 59 EXTERNAL SERVICES -183.776 -25.875 -26.877 6 OTHER OPERATING EXPENSES / DEPRECIATION AND AMORTISATION / FINANCIAL P -1.238.588 -766.015 -578.71 60 HOUSING COSTS -9.881 -38.81 -53.625 -26.877 61 MAINTENANCE, REPAIR, REPLACEMENT AND LEASING OF TANGIBLE ASSETS 0 0 0 0<	36	OTHER REVENUES	199.656	103.840	62.000	
40 EXPENSES FOR PRODUCTION 0 0 42 EXPENSES MERCHANDISING & OTHER -16.243 -4.598 -5.261 46 EXPENSES FOR SERVICES -168.469 -143.047 -249.29 48 INVENTORY CHANGE LOSS OF MATERIAL 0 0 0 5 PERSONNEL COSTS -11.472.763 -825.875 -716.87 54 WAGE COSTS -1.014.848 -800.000 -568.00 57 SOCIAL INSURANCE COSTS -115.931 0 -122.00 58 OTHER PERSONNEL COSTS -115.931 0 -122.00 59 EXTERNAL SERVICES -183.776 -25.875 -26.87 6 OTHER OPERATING EXPENSES / DEPRECIATION AND AMORTISATION / FINANCIAL PI -1.238.588 -766.015 -57.87.1 60 HOUSING COSTS -9.881 -38.814 -53.62 -26.87 61 MAINTENANCE, REPAIR, REPLACEMENT AND LEASING OF TANGIBLE ASSETS 0 0 -17.500 62 VEHICLE AND TRANSPORTATION EXPENSES -9.881 -38.814 -5.260 <		EXPENSES	-3.176.680	-1.739.534	-1.550.468	
42 EXPENSES MERCHANDISING & OTHER -16.243 4.598 -5.26 44 EXPENSES FOR SERVICES -168.469 -143.047 -249.29 48 INVENTORY CHANGE LOSS OF MATERIAL 0 0 0 5 PERSONNEL COSTS -1.1472.763 -825.875 -716.877 54 WAGE COSTS -1.014.848 -800.000 -568.00 57 SOCIAL INSURANCE COSTS -1.158.208 0 -122.00 58 OTHER PERSONNEL COSTS -115.931 0 0 0 59 EXTERNAL SERVICES -183.776 -25.875 -26.877 6 OTHER OPERATING EXPENSES / DEPRECIATION AND AMORTISATION / FINANCIAL P -1.238.588 -766.015 -578.71 60 HOUSING COSTS -9.881 -38.814 -53.62 61 MAINTENANCE, REPAIR, REPLACEMENT AND LEASING OF TANGIBLE ASSETS 0 0 0 0 0 0 0 0 0 0 0 0 0 0 0 0 0 0 0	4	DIRECT EXPENSES	-184.712	-147.645	-254.559	
446 EXPENSES FOR SERVICES 168.469 143.047 -249.29 448 INVENTORY CHANGE LOSS OF MATERIAL 0 0 0 5 PERSONNEL COSTS 1.472.763 -825.875 -716.87 54 WAGE COSTS -1.014.848 -800.000 -568.00 57 SOCIAL INSURANCE COSTS -1.15.8.208 0 -122.00 58 OTHER PERSONNEL COSTS -115.9.31 0 0 0 59 EXTERNAL SERVICES -183.776 -25.875 -26.87 60 HOUSING COSTS -183.776 -25.875 -26.87 60 HOUSING COSTS -183.776 -38.814 -53.62 61 MAINTENANCE, REPAIRS / DEPRECIATION AND AMORTISATION / FINANCIAL PI -1.23.888 -766.015 -578.71 62 VEHICLE AND TRANSPORTATION EXPENSES 0 0 0 0 0 63 INSURANCE INSURANCE -4.021 -7.500 -4.021 0 0 0 0 0 0 0 0 0 0 0 0 0 0 0 <	40	EXPENSES FOR PRODUCTION	0	0	0	
448 INVENTORY CHANGE LOSS OF MATERIAL 0 0 0 5 PERSONNEL COSTS -1.472.763 -825.875 -716.87 54 WAGE COSTS -1.014.848 -800.000 -568.00 57 SOCIAL INSURANCE COSTS -115.931 0 -122.00 58 OTHER PERSONNEL COSTS -115.931 0 -122.00 59 EXTERNAL SERVICES -1183.776 -25.875 -26.877 6 OTHER OPERATING EXPENSES / DEPRECIATION AND AMORTISATION / FINANCIAL PI -1.238.588 -766.015 -578.71 60 HOUSING COSTS -9.881 -38.814 -53.62 -56 61 MAINTENANCE, REPAIR, REPLACEMENT AND LEASING OF TANGIBLE ASSETS 0 0 0 -66 63 INSURANCE -46.114 -42.000 -17.500 -4.021 -7.500 -4.021 64 ENERGY, WASTE -40.21 -7.500 -4.021 -7.500 -4.021 65 ADMININSTRATION AND INFORMATION TECHNOLOGY EXPENSES -696.409 -488.391 -281.57	42	EXPENSES MERCHANDISING & OTHER	-16.243	-4.598	-5.268	
S PERSONNEL COSTS -1.472.763 -825.875 -716.87 54 WAGE COSTS -1.014.848 -800.000 -568.00 57 SOCIAL INSURANCE COSTS -158.208 0 -122.00 58 OTHER PERSONNEL COSTS -115.931 0 0 59 EXTERNAL SERVICES -183.776 -25.875 -26.877 6 OTHER OPERATING EXPENSES / DEPRECIATION AND AMORTISATION / FINANCIAL PI -1.238.588 -766.015 -578.71 6 HOUSING COSTS -9.881 -38.814 -53.622 61 MAINTENANCE, REPAIR, REPLACEMENT AND LEASING OF TANGIBLE ASSETS 0 0 0 62 VEHICLE AND TRANSPORTATION EXPENSES -9.881 -38.814 -53.622 63 INSURANCE -40.21 -7.500 -40.22 64 ENERGY, WASTE -40.21 -7.500 -40.22 65 ADMINISTRATION AND INFORMATION TECHNOLOGY EXPENSES -596.409 -488.391 -281.57 66 MARKETING AND PR EXPENSES -596.409 -488.391 -281.57	46	EXPENSES FOR SERVICES	-168.469	-143.047	-249.292	
54 WAGE COSTS -1.014.848 -800.000 -568.000 57 SOCIAL INSURANCE COSTS -1158.208 0 -122.000 58 OTHER PERSONNEL COSTS -115.931 0 0 59 EXTERNAL SERVICES -188.776 -25.875 -26.877 60 HOUSING COSTS -115.931 0 0 0 61 HOUSING COSTS -128.588 -766.015 -578.71 60 HOUSING COSTS -9.881 -38.814 -53.621 61 MAINTENANCE, REPAIR, REPLACEMENT AND LEASING OF TANGIBLE ASSETS 0 0 0 62 VEHICLE AND TRANSPORTATION EXPENSES 0	48	INVENTORY CHANGE LOSS OF MATERIAL	0	0	0	
57 SOCIAL INSURANCE COSTS -158.208 0 58 OTHER PERSONNEL COSTS -115.931 0 59 EXTERNAL SERVICES -183.776 -25.875 -26.877 60 HOUSING COSTS -9.881 -38.814 -53.621 60 HOUSING COSTS -9.881 -38.814 -53.621 61 MAINTENANCE, REPAIR, REPLACEMENT AND LEASING OF TANGIBLE ASSETS 0 0 0 62 VEHICLE AND TRANSPORTATION EXPENSES 0 0 0 0 63 INSURANCE -40.21 -7.500 -40.21 -7.500 -40.21 64 ENERGY, WASTE -40.21 -7.500 -40.21 -31.95 -31.95 -31.95 -31.95 -31.95 -31.95 -31.95 -33.82 -35.82 -38.81 -55.82 -33.92 -30.21 <t< td=""><td>5</td><td>PERSONNEL COSTS</td><td>-1.472.763</td><td>-825.875</td><td>-716.875</td></t<>	5	PERSONNEL COSTS	-1.472.763	-825.875	-716.875	
58 OTHER PERSONNEL COSTS -115.931 0 59 EXTERNAL SERVICES -26.875 -26.875 6 OTHER OPERATING EXPENSES / DEPRECIATION AND AMORTISATION / FINANCIAL P -1.238.588 -766.015 -578.71 60 HOUSING COSTS -9.881 -38.814 -53.622 61 MAINTENANCE, REPAIR, REPLACEMENT AND LEASING OF TANGIBLE ASSETS 0 0 0 62 VEHICLE AND TRANSPORTATION EXPENSES 0	54	WAGE COSTS	-1.014.848	-800.000	-568.000	
59 EXTERNAL SERVICES -183.776 -25.875 -26.875 6 OTHER OPERATING EXPENSES / DEPRECIATION AND AMORTISATION / FINANCIAL PI -1.238.588 -766.015 5.578.71 60 HOUSING COSTS -9.881 -38.814 -53.621 61 MAINTENANCE, REPAIR, REPLACEMENT AND LEASING OF TANGIBLE ASSETS 0 0 0 62 VEHICLE AND TRANSPORTATION EXPENSES 0 <td< td=""><td>57</td><td>SOCIAL INSURANCE COSTS</td><td>-158.208</td><td>0</td><td>-122.000</td></td<>	57	SOCIAL INSURANCE COSTS	-158.208	0	-122.000	
6 OTHER OPERATING EXPENSES / DEPRECIATION AND AMORTISATION / FINANCIAL PI -1.238.588 -766.015 -578.71 60 HOUSING COSTS -9.881 -38.814 -53.621 61 MAINTENANCE, REPAIR, REPLACEMENT AND LEASING OF TANGIBLE ASSETS 0 0 0 62 VEHICLE AND TRANSPORTATION EXPENSES 0 0 0 0 63 INSURANCE -46.114 -42.000 -17.500 -40.021 -7.500 -40.02 64 ENERGY, WASTE -4.021 -7.500 -4.021 -7.500 -40.02 65 ADMINISTRATION AND INFORMATION TECHNOLOGY EXPENSES -696.409 -488.391 -281.57 -66 66 MARKETING AND PR EXPENSES -54.094 -61.580 -59.822 -54.094 -61.580 -59.822 67 OTHER OPERATING EXPENSES -54.094 -61.580 -59.822 -68 DEPRECIATION AND AMORTISATION ON FIXED ASSETS -133.332 -85.000 -100.000 69 FINANCIAL EXPENSES AND FINANCIAL INCOMES -51.200 -27.230 -30.211 -30.211 7 OPERATIONAL ANCILLARY RESULTS 0 0 -622 -74.944 -126.600<	58	OTHER PERSONNEL COSTS	-115.931	0	C	
60 HOUSING COSTS -9.881 -38.814 -53.627 61 MAINTENANCE, REPAIR, REPLACEMENT AND LEASING OF TANGIBLE ASSETS 0 0 62 VEHICLE AND TRANSPORTATION EXPENSES 0 0 63 INSURANCE -46.114 -42.000 -17.500 64 ENERGY, WASTE -4.021 -7.500 -4.021 65 ADMINISTRATION AND INFORMATION TECHNOLOGY EXPENSES -696.409 -488.391 -281.57 66 MARKETING AND PR EXPENSES -596.409 -488.391 -281.57 66 MARKETING AND PR EXPENSES -596.409 -488.391 -281.57 66 MARKETING AND PR EXPENSES -54.094 -61.580 -59.822 67 OTHER OPERATING EXPENSES -54.094 -61.580 -59.822 68 DEPRECIATION AND AMORTISATION ON FIXED ASSETS -133.332 -85.000 -100.000 69 FINANCIAL EXPENSES AND FINANCIAL INCOMES -51.200 -27.230 -30.211 7 OPERATIONAL ANCILLARY RESULTS 0 0 -322 8 EXTRAORDINARY AND NON-OPERATING EXPENSES, TAX -280.617 0	59	EXTERNAL SERVICES	-183.776	-25.875	-26.875	
61MAINTENANCE, REPAIR, REPLACEMENT AND LEASING OF TANGIBLE ASSETS0062VEHICLE AND TRANSPORTATION EXPENSES0063INSURANCE-46.114-42.000-17.50064ENERGY, WASTE-4.021-7.500-4.02165ADMINISTRATION AND INFORMATION TECHNOLOGY EXPENSES-696.409-488.391-281.57766MARKETING AND PR EXPENSES-596.409-488.391-281.57766MARKETING AND PR EXPENSES-54.094-61.580-59.82167OTHER OPERATING EXPENSES-54.094-61.580-59.82168DEPRECIATION AND AMORTISATION ON FIXED ASSETS-133.332-85.000-100.00069FINANCIAL EXPENSES AND FINANCIAL INCOMES-51.200-27.230-30.2117OPERATIONAL ANCILLARY RESULTS00-422NET RESULT ASCS ((+)Allocation/(-)Dissolution of Special Reserves)-46.323-74.944-126.600	6	OTHER OPERATING EXPENSES / DEPRECIATION AND AMORTISATION / FINANCIAL PI	-1.238.588	-766.015	-578.711	
62 VEHICLE AND TRANSPORTATION EXPENSES 0 0 63 INSURANCE -46.114 -42.000 -17.500 64 ENERGY, WASTE -4.021 -7.500 -4.021 65 ADMINISTRATION AND INFORMATION TECHNOLOGY EXPENSES -696.409 -488.391 -281.57 66 MARKETING AND PR EXPENSES -696.409 -488.391 -281.57 66 MARKETING AND PR EXPENSES -243.538 -15.500 -31.95 67 OTHER OPERATING EXPENSES -54.094 -61.580 -59.822 68 DEPRECIATION AND AMORTISATION ON FIXED ASSETS -133.332 -85.000 -100.000 69 FINANCIAL EXPENSES AND FINANCIAL INCOMES -51.200 -27.230 -30.211 7 OPERATIONAL ANCILLARY RESULTS 0 0 -46.323 -74.944 -126.600	60	HOUSING COSTS	-9.881	-38.814	-53.628	
63 INSURANCE -46.114 -42.000 -17.500 64 ENERGY, WASTE -4.021 -7.500 -4.021 65 ADMINISTRATION AND INFORMATION TECHNOLOGY EXPENSES -696.409 -488.391 -281.57 66 MARKETING AND PR EXPENSES -696.409 -488.391 -281.57 66 MARKETING AND PR EXPENSES -243.538 -15.500 -31.95 67 OTHER OPERATING EXPENSES -54.094 -61.580 -59.82 68 DEPRECIATION AND AMORTISATION ON FIXED ASSETS -133.332 -85.000 -100.00 69 FINANCIAL EXPENSES AND FINANCIAL INCOMES -51.200 -27.230 -30.21 7 OPERATIONAL ANCILLARY RESULTS 0 0 -46.32 NET RESULT ASCS ((+)Allocation/(-)Dissolution of Special Reserves) -46.323 -74.944 -126.60	61	MAINTENANCE, REPAIR, REPLACEMENT AND LEASING OF TANGIBLE ASSETS	0	0	0	
64 ENERGY, WASTE -4.021 -7.500 -4.021 65 ADMINISTRATION AND INFORMATION TECHNOLOGY EXPENSES -696.409 -488.391 -281.57 66 MARKETING AND PR EXPENSES -243.538 -15.500 -31.95 67 OTHER OPERATING EXPENSES -54.094 -61.580 -59.82 68 DEPRECIATION AND AMORTISATION ON FIXED ASSETS -133.332 -85.000 -100.00 69 FINANCIAL EXPENSES AND FINANCIAL INCOMES -51.200 -27.230 -30.21 7 OPERATIONAL ANCILLARY RESULTS 0 0 - 8 EXTRAORDINARY AND NON-OPERATING EXPENSES, TAX -280.617 0 -32 NET RESULT ASCs ((+)Allocation/(-)Dissolution of Special Reserves) -46.323 -74.944 -126.60	62	VEHICLE AND TRANSPORTATION EXPENSES	0	0	c	
65 ADMINISTRATION AND INFORMATION TECHNOLOGY EXPENSES -696.409 -488.391 -281.57 66 MARKETING AND PR EXPENSES -243.538 -15.500 -31.95 67 OTHER OPERATING EXPENSES -54.094 -61.580 -59.82 68 DEPRECIATION AND AMORTISATION ON FIXED ASSETS -133.332 -85.000 -100.000 69 FINANCIAL EXPENSES AND FINANCIAL INCOMES -51.200 -27.230 -30.211 7 OPERATIONAL ANCILLARY RESULTS 0 0 - 8 EXTRAORDINARY AND NON-OPERATING EXPENSES, TAX -280.617 0 -322	63	INSURANCE	-46.114	-42.000	-17.500	
66 MARKETING AND PR EXPENSES -243.538 -15.500 -31.95 67 OTHER OPERATING EXPENSES -54.094 -61.580 -59.82 68 DEPRECIATION AND AMORTISATION ON FIXED ASSETS -133.332 -85.000 -100.000 69 FINANCIAL EXPENSES AND FINANCIAL INCOMES -51.200 -27.230 -30.21 7 OPERATIONAL ANCILLARY RESULTS 0 0 0 8 EXTRAORDINARY AND NON-OPERATING EXPENSES, TAX -280.617 0 -32 NET RESULT ASCs ((+)Allocation/(-)Dissolution of Special Reserves) -46.323 -74.944 -126.600	64	ENERGY, WASTE	-4.021	-7.500	-4.020	
67 OTHER OPERATING EXPENSES -54.094 -61.580 -59.82 68 DEPRECIATION AND AMORTISATION ON FIXED ASSETS -133.332 -85.000 -100.00 69 FINANCIAL EXPENSES AND FINANCIAL INCOMES -51.200 -27.230 -30.21 7 OPERATIONAL ANCILLARY RESULTS 0 0 - 8 EXTRAORDINARY AND NON-OPERATING EXPENSES, TAX -280.617 0 -32 NET RESULT ASCs ((+)Allocation/(-)Dissolution of Special Reserves) -46.323 -74.944 -126.60	65	ADMINISTRATION AND INFORMATION TECHNOLOGY EXPENSES	-696.409	-488.391	-281.571	
68 DEPRECIATION AND AMORTISATION ON FIXED ASSETS -133.332 -85.000 69 FINANCIAL EXPENSES AND FINANCIAL INCOMES -51.200 -27.230 7 OPERATIONAL ANCILLARY RESULTS 0 0 8 EXTRAORDINARY AND NON-OPERATING EXPENSES, TAX -280.617 0 NET RESULT ASCs ((+)Allocation/(-)Dissolution of Special Reserves)	66	MARKETING AND PR EXPENSES	-243.538	-15.500	-31.952	
69 FINANCIAL EXPENSES AND FINANCIAL INCOMES -51.200 -27.230 -30.211 7 OPERATIONAL ANCILLARY RESULTS 0 0 8 EXTRAORDINARY AND NON-OPERATING EXPENSES, TAX -280.617 0 -32 NET RESULT ASCs ((+)Allocation/(-)Dissolution of Special Reserves) -46.323 -74.944 -126.600	67	OTHER OPERATING EXPENSES	-54.094	-61.580	-59.825	
7 OPERATIONAL ANCILLARY RESULTS 0 0 8 EXTRAORDINARY AND NON-OPERATING EXPENSES, TAX -280.617 0 -32 NET RESULT ASCs ((+)Allocation/(-)Dissolution of Special Reserves) -46.323 -74.944 -126.600	68	DEPRECIATION AND AMORTISATION ON FIXED ASSETS	-133.332	-85.000	-100.000	
8 EXTRAORDINARY AND NON-OPERATING EXPENSES, TAX -280.617 0 -32 NET RESULT ASCs ((+)Allocation/(-)Dissolution of Special Reserves) -46.323 -74.944 -126.600	69	FINANCIAL EXPENSES AND FINANCIAL INCOMES	-51.200	-27.230	-30.215	
NET RESULT ASCs ((+)Allocation/(-)Dissolution of Special Reserves) -46.323 -74.944 -126.60	7	OPERATIONAL ANCILLARY RESULTS	0	0	C	
	8	EXTRAORDINARY AND NON-OPERATING EXPENSES, TAX	-280.617	0	-323	
NET RESULT (FAI Total) -314.403 -15.201 16.74		NET RESULT ASCs ((+)Allocation/(-)Dissolution of Special Reserves)	-46.323	-74.944	-126.606	
		NET RESULT (FAI Total)	-314.403	-15.201	16.744	

ACTUAL 2019

BUDGET 2020

BUDGET 2021

FAI BUDGET 2021 - proposed budget for the General Conference Date: 13 November 2020

(assuming GC approval of subscription changes) FA

FAI Budget 2021 Introduction, Considerations & Scenarios Budget for FAI Membership, Administration, Overheads, Secretariat Budget for FAI Air Sport Commission Activities Submitted to the FAI General Conference 2020 To be held 02 – 05 December 2020	FAI
Budget for FAI Membership, Administration, Overheads, Secretariat Budget for FAI Air Sport Commission Activities Submitted to the FAI General Conference 2020 To be held 02 - 05 December 2020	
Submitted to the FAI General Conference 2020 To be held 02 – 05 December 2020	
FAI General Conference 2020 To be held 02 – 05 December 2020	
02 – 05 December 2020	
	To be held
Status 13 November 2020	02 – 05 December 2020
Status 13 November 2020	
Version 1.0	

1

Figures & Narrative provided through eGC-cloud

FAI GC discussion on 04 Dec 2020



FAI GENERAL CONFERENCE

02-05 DEC 2020



FAI GENERAL CONFERENCE 2020

(ELECTRONIC FORMAT)

FAI Report 2020

TIMELINE (MAIN DEADLINES)

- 20.10. Commission Presidents & FAI President
- 01.11. Final Agenda
- 13.11. eGC Test Event
 - Dress Rehearsal, presenting the tools
- 17.11. ,Meet the Executive Board Candidates'
 - Online Presentation of 15 candidates
- 02-05.12. FAI General Conference
 - Concept: daily sessions à 2 hours/daily ,reserve slot'
 - Big topics:
 - FAI Actuals 2019
 - FAI Budget 2020
 - Election FAI President
 - Election FAI Executive Board



FAI GENERAL CONFERENCE 2020

Schedule of Working	Sessions
---------------------	----------

	Session A 1200 – 1430 UTC	Session B 1900 – 2100 UTC
Wednesday 02 Dec 2020	Opening Statutes changes with immediate effect Report FAI President Report FAI Secretary General Finances 2019	Awards Ceremony 1900 – 2000 Backup Session 2000 – 2100
	Discharge FAI Executive Board	2000 2100
Thursday 03 Dec 2020	Statutes Changes FAI membership Election CASI members *) Election Vice-Presidents	Backup Session
Friday 04 Dec 2020	Finances 2020 year-to-date FAI Budget 2021	Backup Session
Saturday 05 Dec 2020	Companions of Honour (appointment) FAI President - nomination, presentation, election FAI Executive Board - presentation, election Future FAI General Conferences Closing	CASI Plenary Meeting (Bureau election) *) 1900 – 2000 Reserve 2000 – 2100

FAI Report 2020

14







EVALUATION & SELECTION

FAI Finance Project 2020

RUN MY ACCOUNTS – A SWISS COMPANY



- Online accounting firm
 - 2 PoC: Online Accountant, Mandate Manager (Fiduciary)
 - Workflows supported via cloud/mails
- Functions
 - Payables, Receivables, Expense Claims, Payroll, Banking, Taxes incl VAT

• Services

- Invoice creation, FAI-Interfaces, Bank access
- Menu/reports/accounts table in ENG
- Cost
 - Fixed per month + Variable per booking
 - Additional services charged by the hour
 - www.runmyaccounts.ch



ACHIEVED

FAI Finance Project 2020

MILESTONES

- Connecting all FAI bank accounts
 - Read/Uploading. Payments release will remain FAI task
- Payables/Receivables since 01.01.2020
- Human Resources cloud-based
 - Payroll/Social Charges "Swiss Salary" (since August)
 - Work hours/vacation "EasyRapport" (Q4)
- FAI AMS Integration
 - application management system/FAI calendar/650 Cat2)
 - AMS for Cat2 events / calendar entry / SF invoices
- VAT declaration
 - Operational ,electronic interfaces' to tax authorities (new)
- Cooperation with past Accounting Firm
 - Terminated. System (Abacus) remains for Q3 2020



PROJECT TIMELINE

PROJECT TIMELINE			On time	Background Slide On budget
Timeline 2020	Q1 Jan / Feb / Mar	Q2 Apr / May / Jun	Q3 July / Aug / Sep	Q4 Oct / Nov / Dec
SmartFidu/Abacus	< < <	✓ ✓ -		
RMA (retroactive data entry from 01.01.2020 onwards)		- ✓ ✓	< < <	< < <
Cost Centre structure (identify and agree to budgeting/reporting needs: EB and ASCs)		- 🗸 🗸	v v v	
Reporting to EB 'new format'			< < <	< < <
Budget process for 2021 (EB / ASC)				V V -
Reporting to ASCs 'new format' (phased roll-out)			🗸	$\sqrt{\sqrt{2}}$
Start identifying best practice in FAI (jointly EB/ASC/office) (workflows ASC-office, sanction fees, ASC services and fees for LOC)				√

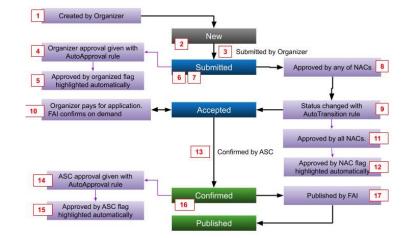


FAI APPLICATION MANAGEMENT SYSTEM (AMS)



Full integration of the FAI AMS system ,Launch Customers' CIVL & CIAM





FAI Finance Project 2020

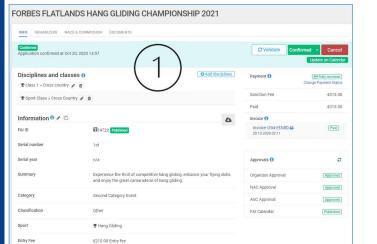
Cat 2-event registrations https://ams.fai.org/site/static?type=workflow



AMS APPLICATION MANAGEMENT SYSTEM

ACHIEVEMENTS

IMPROVING WORKFLOWS



2	3	Payments Payment connection 1040 - PayPal		Date* 20/10/2020	Exchange r 1.0887	Amount* 315.00
FAI	Hana Gilding Federation of Australia	Payment connection				
ate: 20/10/2020 voice no.: AMS-10417 ustomer no.: FAI-462	Brott Coungiand 21 / 54 Commercial Place 3003 Kelor East Australia	Use standard payment details for this cus	stomer			
					Total:	EUR 315.
escription	Amount Unit EUR price EUR amount					Book
IVL Category 2 Event	1 315.00 315.00					
	315.00					
UR sub-total AT 0.00 % on 315.00 UR invoice amount	0.00 315.00					

APPLIVATION MANAGEMENT SYSTEM	19 Jan - 26 Jan 20
The result of online parment	Information
INVOICE: AMS-10417	
invoice total: €315.00 date: 2020-10-20 03:10:29	Event ID
GENERATED FOR: Brett Coupland	14722
INTERNAL TRANSACTION NUMBER: XJpCQIWVOLPqpOPCSNfnWYZ9-6ptPjkh TRANSACTION ID IN THE PAYMENT SYSTEM: 4DT33490WF553603E	14722
date and time of transaction status change: 2020-10-20 03:11:10	
THE STATUS OF THE TRANSACTION IN THE PAYMENT SYSTEM: Completed	
INVOICE ITEMS:	1. Ap
Item: Application Forbes Flatlands Hang Gliding Championship 2021	2. AM
Location: Australia, Forbes Disciplines:	2. AN
Cross country	

Best wishes, FAI Application Management System

X

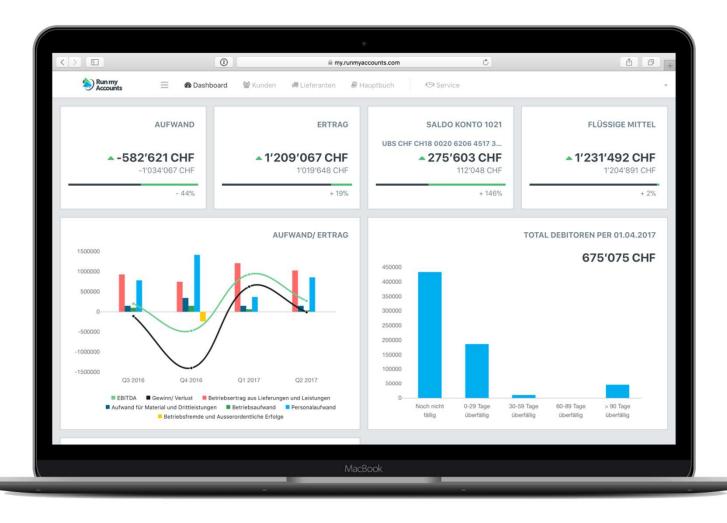
Copyright © 2020 FAI Application Management System. All rights reserved.

Forbes, AUS 4 **Event organiser** FAI Member of the Organising Country Disciplines / Task Styles **Event classification** Type of event Sport Place Date(s) Documents/Links Other upcoming FAI-Sanctioned events (CAT.2) Second Category Event Hang Gliding • class 1 - Cross Forbes, AUS 19 Jan - 26 Jan 2021 Organiser website country Sport Class - Cross Country

- pplication Management system [link]
- AS systems message
- 3. Accounting Run my Accounts) [link]
- 4. FAI calendar [link]



DASHBOARD (24/7) FOR FAI, AUDITOR



AVAILABLE FEATURES

FAI Finance Project 2020

21



Different objectives

FAI's accounts table tries to achieve both => manual work to report

FAI Finance Project 2020

THE PURPOSES OF ACCOUNTING

1. <u>LEGAL</u> accounting requirements

- Swiss Law & Accounting Obligations
- Annual Audit -> Members -> Discharge of EB
- Tax authority

-2. MANAGING the Federation

- Reflecting FAI's view on activities & responsibilities
 - Cost Centres
 - Projects
- FAI stakeholders
 - Executive Board
 - Commissions
 - Members



MAIN PERSPECTIVES ON FAI



FINANCES CONCEPT

Members Matters

Commissions (Sports)

FAI

Admin (Overheads)

FAI Finance Project 2020



PROFIT & LOSS STATEMENT



FINANCES CONCEPT

Legal Accounts

Cost Centre

Cost & Revenue

SUI obligations (as few as necessary)

Department (FAI's internal structure) for - Decisions

- Reports

- Budgets

Project

FAI activities: Cat1, Cat2, dedicated projects, single-year, multi-year, crosscommission, member specific, regional focus, FAI total

The level of detail for DEPRECIATION has to be decided

FAI Finance Project 2020



SCHEMATIC: ACCOUTING/REPORTING



Accounts	Cost Centre	Total across all projects	Project 1	Project 2	Project n	Project-types
number 123 number 456		Σ projects Σ projects				Overheads
number 789 number etc	CIA, CIAM,ISC Members	Σ projects				Investments
	Admin	Σ projects Σ projects				Sanctioned Events
		Σ projects				
Σ Audit	Σ Cost Centres	Σ FAI budget	Σ Project 1	Σ Project 2	Σ Project n	all figures converted to CHF

FAI Finance Project 2020



FINANCE PROJECT

SUMMARY

- Finance System
 - Abacus & SmartFidu terminated 07/2020
 - Run my Accounts 01/2020 (retrospectively)
 - Cost savings on yearly basis (2019 basis) minus 50%
 - Bookkeeping: 55'000 CHF (2019) to 25'000 CHF (2021)
 - Audit (BDO): 31'000 CHF (FY2019) to 12'000 CHF (FY2020)

Integrated workflows

- Banks connected electronically
- Invoicing module
- FAI calendar, Application management system (AMS)
- VAT declarations electronically (replacing paper)
- In progress of implementation
 - Liquidity forecasting (interfaced/API) with RmA
 - Budgeting (interfaced/API) with RmA

FAI Finances







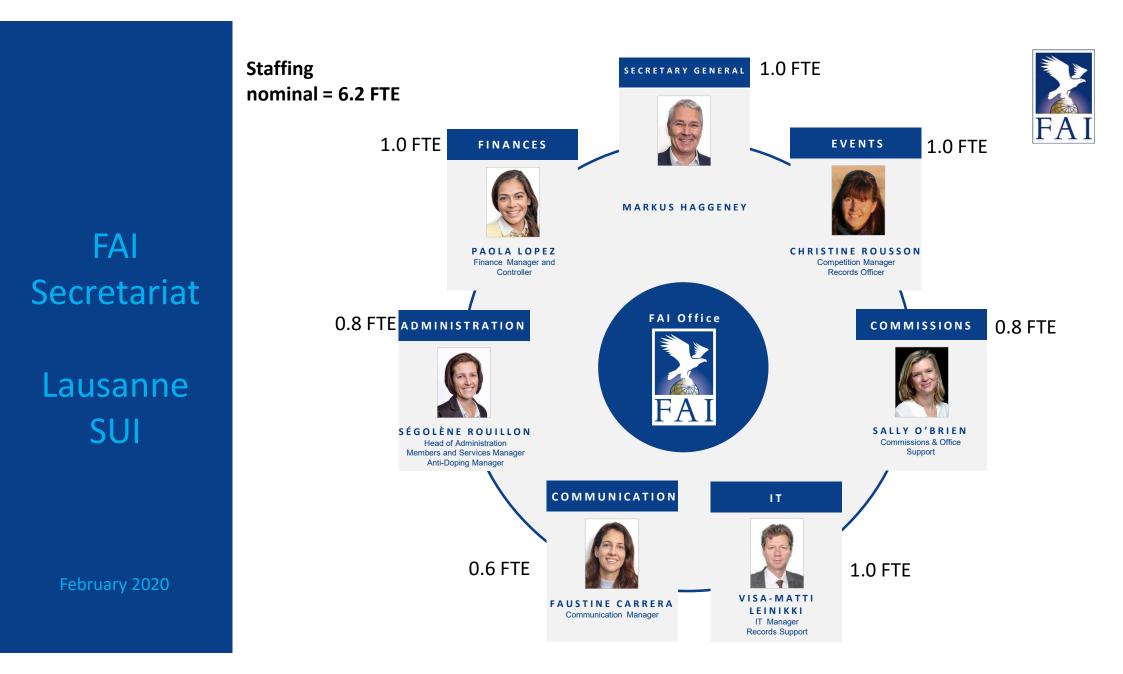
HUMAN RESOURCES

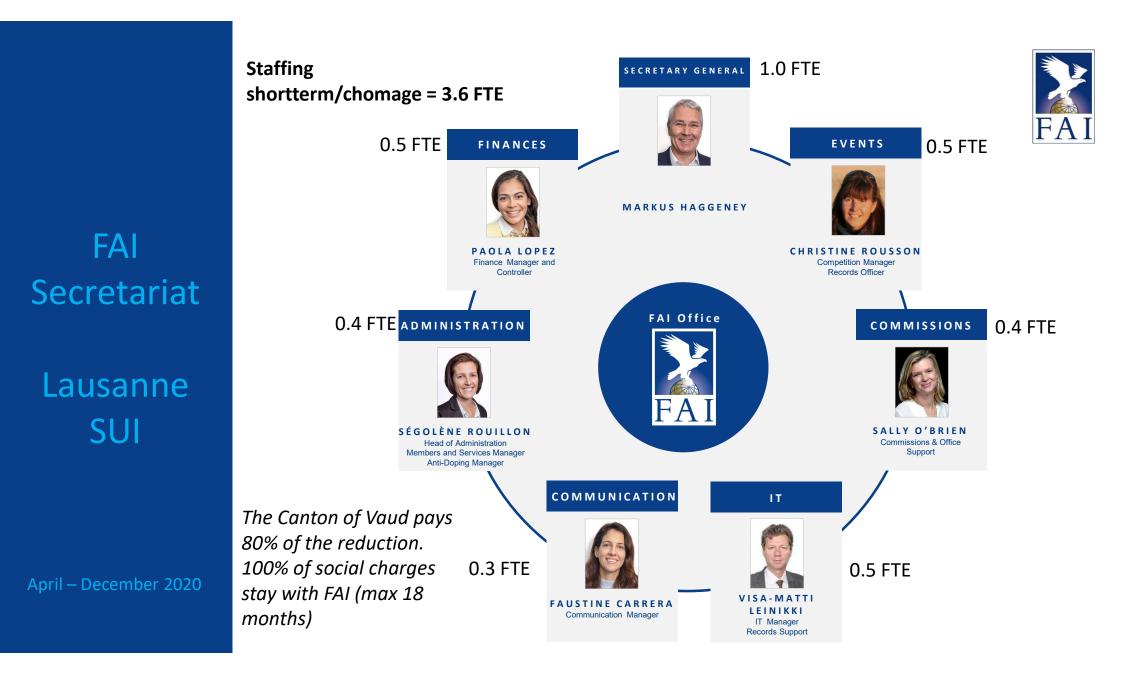
"COVID-19"

OFFICE STAFF / SECRETARIAT

- Since 11.03.2020 ,Covid-19 scenario'
 - Home office with almost daily zoom calls
 - August-October 1/2 day Tuesday's in the office for all
- Short-term working / Chomage
 - Canton (the state) subsidizes 80% of the reduction
 - FAI continues to pay 100% of the social charges
 - Staff continues to receive 100% of their nominal salary
- Liquidity effect (cash-in FAI with 2 month delay)
 - Approx 12'000 CHF/month (statistics to be provided)
 - Max 18 months (renewed application requested)

Budget 2021







THANK YOU!

QUESTIONS & FEEDBACK TO

SEC.GEN@FAI.ORG